

# HEAVY DUTY COOKER | 4 BURNERS | GAS

O SER



Power	24.0 kW (4 x 6.0 kW)	
Connection	1/2" G25 Natural Gas / G30 LPG	
Net Weight	50 kg	
Machine Dimensions	W800 x D700 x H280 mm	
HS Customs Code	8419818090	
EAN Code	8719632123460	
Article Number	09396003	





# **GENERAL SPECIFICATIONS**

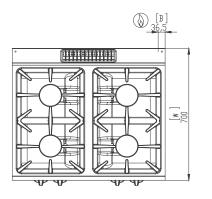
- 1.5 mm thick AISI 304 stainless steel top
- Flush top setting with secure fixing screws
- Installation gap behind the equipment
- Easy access from front panel to all major components
- Stainless steel with satin Scotch-Brite finish
- Adjustable feet

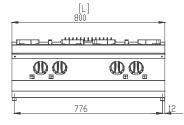
# INSTALLATION OPTIONS

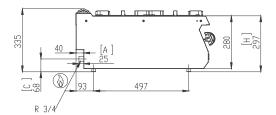
- standalone (fixed on a base w/ or w/o door)
- cantilever
- on concrete plinth

#### GAS FLOW RATE

<b>68240</b> Btu/hr	<b>17200</b> kcal	
G20 Natural gas	20mbar	2,12 m³/h
G30/G31 LPG	28-30/37 mbar	1,56 kg/h
G30 LPG	50 mbar	1,56 kg/h







# OPEN BURNERS

K

 The two 6 kW high efficiency cast iron burners are available to suit high performing cooking requirements of customers

Ð.

0

Flush Top

- Ø115 mm burners are rated 6 kW with power regulation from 1.7 to 6 max. power
- Each open burner equipped with flame failure device to make usage comfortable and safe
- Each open burner has a pan support made from cast iron
- Burners with optimized combustion

# OPTIONS

Electric Ignition

#### ACCESSORIES

Flame reducer – 1 Pcs